# SKINTOP® CLICK & CLICK FLEX

Click. Turn. Done.













# SKINTOP® CLICK/ CLICK-R









### Liquid Tight, Non-Metallic Strain Relief with Quick "Click" Insertion System

SKINTOP® CLICK is an innovative cable insertion system that provides fast, highly flexible assembly. Easy snap in place installation results in fixed, centered, strain relief with maximum protection in seconds.

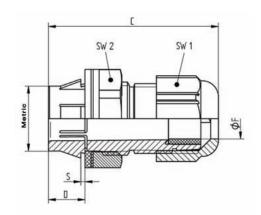
#### Recommended Applications:

Applications where locknut installation is difficult to reach or secure, such as dual wall enclosures and temperature controlled assemblies where insulation is used.

### Application Advantage:

- Up to 70% installation time savings due to innovative CLICK system
- Ideal for hard to reach dual wall enclosures and limited access spaces
- · Reduced inventory as no locknuts are required
- The heavy duty SKINTOP® design provides great pullout strength and very reliable strain relief
- · Superior integrated locking mechanism includes an internal ratchet for vibration proof protection







\* Includes 1 disassembly tool per pack

#### **Technical Data:**

Materials:

Body:

Special Polyamide

Seal: Special Elastomer

Temperature range: -20° C to +100° C Color:

Black (RAL 9005), UV Resistant

Gray (RAL 7001)

Protection: IP 68, 5 bar (M16 - M32)

IP 68, 4 bar (M12)

### SKINTOP® CLICK: Liquid Tight, Non-Metallic Strain Relief with Metric Threads

Part N	lumber Gray	Thread Type & Size	UL Status	Clamping Range inches	SW1/ SW2 Wrenching Flats inches	C Overall Length inches	D Thread Length inches	M Hole inches	S Wall Thickness inches	Standard Pack Size
53112923	53112921	M-12	R	.138276	0.591/ 0.709	1.575	0.315	0.484 (008)	.039157	50
53112882	53112876	M-16	R	.197354	0.748/ 0.866	1.654	0.315	0.642 (008)	.039157	50
53112883	53112877	M-20	L	.276512	0.984/ 1.063	1.791	0.315	0.799 (008)	.039157	25
53112884	53112878	M-25	L	.354669	1.181/ 1.339	1.909	0.315	0.996 (008)	.039157	25
53112924	53112922	M-32	L	.433827	1.417/ 1.575	2.165	0.315	1.272 (008)	.039157	25

### SKINTOP® CLICK-R: Liquid Tight, Non-Metallic Strain Relief with Reducer Bushing & Metric Threads

Part i Black	Number Gray	Thread Type & Size	UL Status	Clamping Range inches	SW1/ SW2 Wrenching Flats inches	C Overall Length inches	D Thread Length inches	M Hole inches	S Wall Thickness inches	Standard Pack Size
53112929	53112927	M-12	R	.039197	0.591/ 0.709	1.575	0.315	0.484 (008)	.039157	50
53112885	53112879	M-16	R	.157276	0.748/ 0.866	1.654	0.315	0.642 (008)	.039157	50
53112886	53112880	M-20	L	.197394	0.984/ 1.063	1.791	0.315	0.799 (008)	.039157	25
53112887	53112881	M-25	L	.236512	1.181/ 1.339	1.909	0.315	0.996 (008)	.039157	25
53112931	53112928	M-32	L	.276591	1.417/ 1.575	2.165	0.315	1.272 (008)	.039157	25

UL Status: R = Recognized; L = Listed



## SKINTOP® CLICK FLEX









### Liquid Tight, Non-Metallic Quick "Click" Insertion System with Spiral Strain Relief for Additional Bending Protection

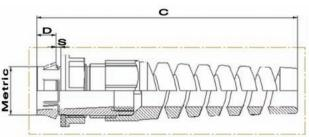
SKINTOP® CLICK FLEX is an innovative cable insertion system that provides fast, highly flexible assembly. Easy snap in place installation results in fixed, centered, strain relief with maximum protection in seconds.

Liquid tight, spiral strain relief offers additional safety against overstress and conductor breakage for applications such as hand held equipment, moving machinery and robotics.

### Application Advantage:

- Up to 70% installation time savings due to innovative CLICK system
- · Ideal for hard to reach dual wall enclosures and limited access spaces
- · Reduced inventory as no locknuts are required
- The heavy duty SKINTOP® design provides great pullout strength and very reliable strain relief
- · Superior integrated locking mechanism includes an internal ratchet for vibration proof protection







\* Includes 1 disassembly tool per pack

#### **Technical Data:**

Materials: Body:

Special Polyamide Seal: Special Elastomer

Temperature range: -20°C to +100°C Color:

Black (RAL 9005), UV Resistant

Gray (RAL 7001)

Protection: IP 68, 5 bar (M16 - M32)

IP 68, 4 bar (M12)

### SKINTOP® CLICK FLEX: Liquid Tight, Non-Metallic Spiral Strain Relief with Metric Threads

Part N Black	Number Gray	Thread Type & Size	UL Status	Clamping Range inches	SW1/ SW2 Wrenching Flats inches	C Overall Length inches	D Thread Length inches	M Hole inches	S Wall Thickness inches	Standard Pack Size
53112936	53112934	M-12	R	.138276	0.591/ 0.709	2.913	0.315	0.484 (008)	.039157	50
53112909	53112906	M-16	R	.197354	0.748/ 0.866	3.701	0.315	0.642 (008)	.039157	50
53112911	53112907	M-20	L	.276512	0.984/ 1.063	4.252	0.315	0.799 (008)	.039157	25
53112912	53112908	M-25	L	.354669	1.181/ 1.339	5.000	0.315	0.996 (008)	.039157	25
53112937	53112935	M-32	L	.433827	1.417/ 1.575	6.102	0.315	1.272 (008)	.039157	25

UL Status: R = Recognized; L = Listed



### SKINTOP® CLICK Assembly Instructions



 Position and press the gland into the housing. (All snap-fits have to be clicked)



2. Fasten the gland with counter clockwise rotation of the pressure nut.



3. Lead the cable through.



4. Tighten the cap nut by hand with a clockwise rotation while holding the pressure nut.



5. Retighten the cap nut with prescribed torque.


### **SKINTOP® CLICK Disassembly Instructions**



 Position the disassembly tool over the latch and push to unlock.



 Open latch system by pressing with both thumbs on SKINTOP® CLICK.



3. Push out SKINTOP® CLICK with both thumbs.

Thread Type	Diameter for	SKINTOP® CLICK & CLICK FLEX	SKINTOP® CLICK-R	Torque
& Size	unthreaded holes	Clamping Range	Clamping Range	M[Nm]
	(inches)	øF (inches)	øF (inches)	
M-12	.484 - (008)	.138276	.039197	1.8
M-16	.642 - (008)	.197354	.157276	2.5
M-20	.799 - (008)	.276512	.197 394	6
M-25	.996 - (.008)	.354669	.236512	8
M-32	1.272 - (008)	.433827	.276591	10