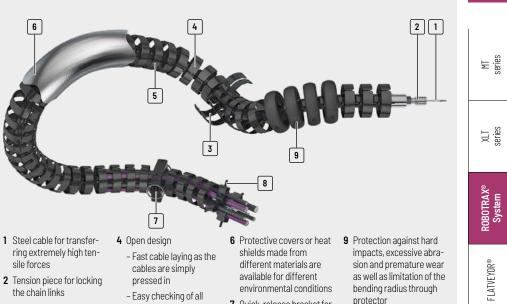
## ROBOTRAX® System

Cable carrier for 3D movements



Trademarks are legally protected for the TSUBAKI KABELSCHLEPP GmbH as a national or international registration in the following countries: tsubaki-kabelschlepp.com/trademarks



3 Type with toolless opening swivel crossbars and divider module available

**Features** 

movements

cables

#### 5 Special plastic for long service life

- 7 Ouick-release bracket for fixing and continuation
- 8 Strain relief with LineFix clamps

» Suitable for three-dimensional swivel and rotation

- » Ideal for a long service life of the cables:
  - The bending radius does not fall below the minimum when using protectors
  - The cables can be separated in three chambers
- » Also ideal for turntables





Swiveling crossbars and divider module (R140X)



Active return mechanism with the PBU pull back unit (R040 - R100)



Fast cable laying by simply pressing in the cables (R040 - R100)



Strain relief for secure fixing of the cables

**RAXLINE®** 

669

## ROBOTRAX<sup>®</sup> System | Overview

MT series	Type	Opening variant	h <sub>i</sub> [mm]	Bi [mm]	Da [mm]	t [mm] ⊬≯	KR [mm]	Radial link rotation on 1 m length [°]	Additio- nal load ≤ [kg/m]	Cable- d <sub>max</sub> [mm]	Page
XLT series	R040		Ø	Ø	Ŷ	e e	X		Ċ		
XI	hh h	Ø	10	27	40	21,5	70 [75]	±450	0,7	8,5	672
R0B0TRAX <sup>®</sup> System	R056										
ROB S	<b>F</b>	( )	14	39	56	32	90 [105]	± 300	1,1	11	672
FLATVEY0R <sup>©</sup>	R075	6	22	52	75	40	125 [140]	± 215	4	18	672
				02	75		123[140]	± 210		10	
CLEANVEYOR®	R085	$\bigcirc$	24	54	85	40	130 [170]	±215	5	20	672
× s	rrrp										
LS/LSX series	R100	Ø	31	64	100	40	130 [175]	±215	6	27	672
S/SX series	Values in [] apply when using	protectors									
	Type	ant							Additio-	Cable-	Page
S/SX-Tubes series	E.	Opening variant	<b>h</b> i [mm]	Bi [mm]	D <sub>a</sub> [mm]	t [mm]	KR [mm]	Radial link rotation on 1 m length	nal load ≤ [kg/m]	d <sub>max</sub> [mm]	ă.
		8	٢	Ð	$\bigotimes$		Ķ	[°]	<u> </u>	Ø	
Accessories			48	74	140	50	125 [225]	±200	10	42	673
E®	Values in [ ] apply when using	protectors									

TRAXLINE®



## **ROBOTRAX®** System | Design principle

MT teries

XLT series

**ROBOTRAX®** System

FLATVEY0R<sup>®</sup>

CLEANVEYOR®

LS/LSX series

S/SX series

S/SX-Tubes series

Accessories

# **ROBOTRAX®**

	Pitch
$\square$	21.5 - 40 mm
$\overline{0}$	



Inner widths 27 - 64 mm

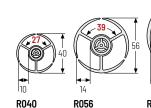


## Chain links single part

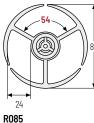
The basic structure of ROBOTRAX® consists of plastic links. These have spherical snap-on connections on both sides. This allows the individual links to be snapped together to form a cable carrier.

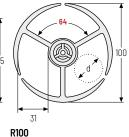
Protectors ensure that the bending radius does not fall below the minimum in any direction. The links can be rotated in the radial direction (see table values). The cables can be separated in three chambers.





22 R075





#### Dimensions

Туре	t [mm]	KR [mm]	Radial rotation possible on 1 m length [°]	<b>d*</b> [mm]	Number of links per m
R040	21.5	70[75]	± 450	2 - 8.5	47
R056	32	90 [105]	± 300	2 - 11	31
R075	40	125 [140]	± 215	3 - 18	25
R085	40	130 [170]	± 215	3 - 20	25
R100	40	130 [175]	± 215	3 - 27	25

Values in [] apply when using protectors

\*We recommend a maximum cable diameter of 70 % of the highest specified value

#### Order example



#### Calculating the cable carrier length

Cable carrier length Lk  $L_k = n \times t$ 

## **ROBOTRAX®** System | Design principle







Inner width

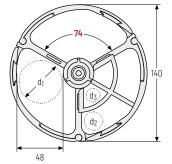


**Bending radius** 125 mm

## Chain links with crossbars

The basic construction is similar to the ROBOTRAX® types with single part design. Swiveling crossbars with snap locks make it easy to open and safely close the cable carrier. In addition, the three chambers can be divided horizontally and vertically by a divider module for precisely separating cables and hoses.





#### R140X

#### **Dimensions and order**

Туре	t [mm]	KR [mm]	Radial rotation possible on 1 m length $[^\circ]$	<b>d<sub>1</sub></b> [mm]	<b>d<sub>2</sub></b> [mm]	<b>d</b> 3 [mm]	Number of links per m
R140X	50	125 [225]	± 200	42	18	15	20

Values in [] apply when using protectors

\* Type 030: Outside opening crossbars

#### Order example



#### Cable carrier length Lk

 $L_k = n \times t$ 

MT teries

XLT series

ROBOTRAX<sup>®</sup> System

**FLATVEYOR®** 

**CLEANVEYOR®** 

LS/LSX series

S/SX series

S/SX-Tubes series

## **TRAXLINE®**

Accessories

## ROBOTRAX<sup>®</sup> System | Design principle

## Mounting kit

Fast movements of the robot arms generate high accelerations and therefore high tensile forces on the cable carrier.

To transfer these tensile forces, ROBOTRAX® has a hole at the center of each chain link through which the steel cable is pulled. This steel cable takes on the function of force transmission.

The steel cable is fixed with a clamping piece on one side. ROBOTRAX<sup>®</sup> permits accelerations up to 10 g.

The clamping piece can be used to easily set the chain links to the desired tension and adjust them at any time.

Long service life of the cables and hoses: The forces are primarily transmitted by the cable carrier and not by cables and hoses.

The mounting set consists of steel cable, clamping and tension piece for up to 5 m cable carrier length.



### Quick-release brackets

The ROBOTRAX<sup>®</sup> is fixed and continued with quickrelease brackets which are attached with screws. The quick-release brackets fit on any chain link of the respective size. This means the fixing points can be individually adjusted to the motion sequence.

#### Hinged plug:

Simply unlock, pull out and open the quick-release bracket without tools.

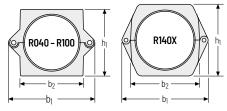
#### Locking bolt:

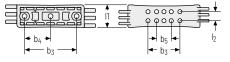
100% recyclable, cost-effective locking bolt, optimized for installation space and environment. The bolt can be assembled and disassembled without tools.

#### Dimensions

	R040	R056	R075	R085	R100	R140X
<b>hı</b> [mm]	54	70	86	105	120	164
<b>h</b> [mm]	15	22	28	30	32	50
l <sub>2</sub> [mm]	-	-	-	-	-	20
<b>b<sub>l [mm]</sub></b>	82	86	110	133	150	197.4
<b>b<sub>2</sub></b> [mm]	50	63	82	96	112	158
<b>b</b> 3 [mm]	36	48	64	72	70	70
<b>b</b> 4 [mm]	18	24	32	36	35	35
<b>b</b> 5 [mm]	-	-	-	-	-	32
Screws	2xM4	2xM4	2xM6	2xM8	2xM8	4xM8







Please state the desired type series and quantity when ordering.

MT eries

XLT eries

**ROBOTRAX®** 

**FLATVEYOR®** 

**CLEANVEYOR®** 

LS/LSX series

S/SX series

S/SX-Tubes series

System

Accessories

## ROBOTRAX<sup>®</sup> System | System components

### Heat shield/protective cover

Heat shield: The heat shield made from aluminumcoated textile fibers protects the ROBOTRAX<sup>®</sup> system and inserted cables against flying sparks, weld spatter and radiated heat.

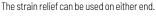
**Protective cover:** The protective cover made from coated polyester protects against aggressive cutting fluids, hydraulic oils, fine dust and paint spatter.



Please state the desired type series and quantity when ordering.

### Strain relief for cable ties

(available for all types) For secure fixing of the cables.





Please state the desired type series and quantity when ordering.





## Strain relief LFR

(for types R075, R085, R100 and R140X) Secure cable fixing, gentle on the cables.

Multi-layer cable fixing is also possible with double and triple LineFix<sup>®</sup> clamps. Several systems can be installed in sequence.

LineFix® strain reliefs - see page 904.



Please state the desired type series and quantity when ordering.



Accessories

S/SX-Tubes series

### PBU pull back unit

(for types R040, R056, R075, R085 and R100)

Please state the number, robot type and type series when ordering.

**PBU:** With fast movement sequences and large work envelopes, the relatively long carriers knock against the robot arm. The repeated impact significantly reduces the service life of the cable carrier and the cables within, and the entire system can fail. Downtimes cause high costs and problems in the manufacturing process – so they have to be avoided.

- » Compact design: fewer interfering contours and lower risk of collision
- » Maximum flexibility for cable carrier routing
- » No maintenance on the retraction element required
- » Standard mounting for KUKA, ABB and FANUC

PBU is available for new robots, regardless of size, manufacturer, type or application, as well as retrofits and upgrades for existing workcells. It can be mounted vertically, horizontally or upside down. The extension length of the LSH 3 is 350 mm.





		R056			
Hz [mm]	187	187	221	221	268
-					- D. (1

Туре	Fotensile forces F [N]
PBU Light	40.0
PBU Standard	80.0
PBU Heavy	110.0

## Protector

The service life of the cable carriers and cables is significantly reduced by impact during fast movement sequences and in large work envelopes. The Protector protects the cable carrier against hard impacts, excessive abrasion and premature wear, while also acting as a limitation for the smallest bending radius. Downtimes are minimized. Not the entire cable carrier has to be replaced, but only the Protector in some cases.





Please state the desired type series and quantity when ordering.

MT eries

XLT eries

ROBOTRAX<sup>®</sup> System

FLATVEY0R<sup>®</sup>

CLEANVEYOR®

S/LSX series

S/SX series

S/SX-Tubes series

Accessories

**TRAXLINE®** 

## **ROBOTRAX® System** | System components

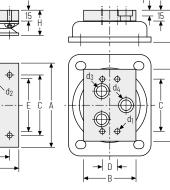
## Turntable for quick-release bracket

One additional degree of freedom on the attachments points. When mounted on a turntable, the quick-release bracket can rotate as well, to offer increased flexibility during complex robot movements.



#### Dimensions

	R040	R056	R075	R085	R100	R140X		
<b>A</b> [mm]	57	65	82	96	112	96		
<b>B</b> [mm]	57	57	57	70	70	70		
<b>C</b> [mm]	43	43	43	75	75	70		
<b>D</b> [mm]	43	43	43	45	45	20		
<b>E</b> [mm]	36	48	64	72	70	-		
<b>F</b> [mm]	-	-	-	-	-	8		
H[mm]	25	25	25	34	34	43		
d <sub>1</sub> [mm]	M6	M6	M6	M6	M6	M8		
<b>d<sub>2</sub></b> [mm]	M4	M4	M6	M8	M8	-		
<b>d</b> 3 [mm]	-	-	-	-	-	14		
<b>d</b> 4 [mm]	-	-	-	-	-	20		



#### Set consisting of

î



Please state the desired type series and quantity when orderina.

### Coil spring for quick-release bracket

If the quick-release bracket is mounted on a coil spring, it can move elastically in all directions, deflect in 3 dimensions and spring back.

#### Dimensions

	R040	R056	R075	R085	R100
<b>A</b> [mm]	52	64	82	96	112
<b>B</b> [mm]	36	48	64	72	70
<b>C</b> [mm]	5	5	6.5	8.5	8.5
<b>D</b> [mm]	26	30	34	34	34
L[mm]	110	110	-	-	-
	150	150	-	-	-
	-	-	165	165	165
	-	190	-	-	-
	-	-	230	230	230
	-	-	315	315	315
<u>.</u>	-	-	465	465	465

Please state the desired type series and quantity when ordering.





**TRAXLINE®** 

MT teries

XLT series

ROBOTRAX<sup>®</sup> System

**FLATVEYOR®** 

CLEANVEYOR®

LS/LSX series